## **M**itutoyo

STRATO-APEX

PRECISION MEETS SPEED

COORDINATE
MEASURING MACHINES





### STRATO-Apex: Simply more.

The challenges for measurement equipment are rising. Products are continuously improving – as a result the lifetime of products is increasing while their energy consumption is reduced. Additionally, the throughput of production is driven up. All these facts must be taken into account for your measuring equipment. With the STRATO-Apex CMM, Mitutoyo offers you the opportunity to match both: precision and velocity.

Because you need more!

#### More precision.

The STRATO-Apex CMM is equipped with special glass scales originally designed for our high-end CMM series "LEGEX". These scales lead to a resolution of 20 nanometer – that's 0,00002 mm! The scales are made from Zeroglass which has the positive effect that its length is not changing with temperature. These scales lead to a basic accuracy of 0.9 µm and enable you to reach even very small tolerances.



#### More efficiency.

The new controller UC400 provides a high scanning speed of up to 100mm/s. Additionally, STRATO-Apex is ready for multi-sensor measurements: single points in touch-trigger mode, scanning, laser scanning with the new SurfaceMeasure line laser probe, vision system QV-P. Almost all kinds of measurement tasks can be handled with the STRATO-Apex – at high accuracy.

#### More strength.

The STRATO-Apex contains special features to reach your quality goals. Besides a **thermal compensation unit** it provides an **active vibration damping system** to eliminate the environmental impacts of your measuring tasks – **as standard**!



# STRATO-Apex Pex

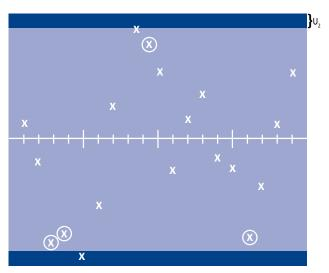
#### More tolerance.

The high accuracy of the STRATO-Apex reduces the measurement uncertainty. This leads to more tolerance left for whom it belongs – your production!

#### **Standard CMM**

# 

#### **STRATO-Apex**



The tolerance zone T is decreasing with measurement uncertainty U. Having a smaller uncertainty like the Strato-Apex, allows you to judge more products as "Go".

#### With STRATO-Apex, Mitutoyo offers you:

- a higher acceptance of your results
- more trust in your products
- more confidence in your production
- less rework or parts identified as scrap
- to reach new markets with high-precision parts.

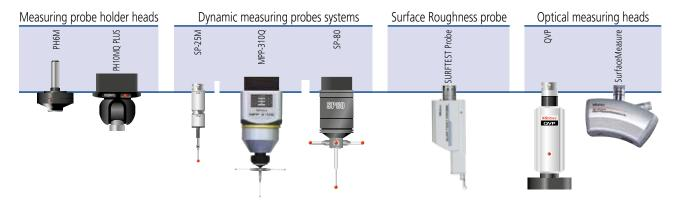


Vibration-damping unit with auto-levelling air springs





### Probe systems – for the right touch.



#### Probe change system

MRS-ACR3



### Mitutoyo aims to offer you the measurement system that fits best to your measurement task:

- Tactile scanning probes like SP25M or SP80 for fast measurements at a high point density,
- Vision systems for fast 2.5D measurements
- Laser scanner for inspection and reverse engineering
- Automatic surface roughness measurement on the Coordinate Measuring Machines.
- Automatic changing racks for flexible multi-sensor measurements reducing the downtime to a minimum.









MiCAT Planner - The next generation of CMM software

- > Fully automated part program generation
- > Based on your individual measurement strategy
- > Saves up to 95% programming time & costs
- > Boost Your Productivity!!



#### MCOSMOS - The modular software for all kinds of measurement

#### Mitutoyo offers the following packages and options:

MCOSMOS-1:	The basic software package for prismatic workpieces.  Easy programming of geometrical elements by joystick control or input of nominal values. Special features like clearance height or automatic element recognition help you to prevent collisions and to reduce the programming time.
MCOSMOS-2:	The CAD package for freeform surfaces and geometric elements.  Why typing-in parameters when all features are already available in the CAD model? CAD based programming offers you the way to cut down the programming time once more. GD&T entities inside the CAD file helps you to measure all essential features.
MCOSMOS-3:	The full package. MCOSMOS-3 provides additional tools for measurement evaluation of contours in 2D or on the CAD model.
MCOSMOS Offline:	All three packages are available as an offline version. Programming in offline mode keeps the CMM free for real measurements. Since you only need the CAD file for programming, you don't even have to wait for the first part being produced. Many CAD interfaces like CATIA or PRO/E are available. That enables you to import your CAD models without any data getting lost. VIRTUAL MCOSMOS-2 can be ordered as multi-license package for 5 and 10 users.
MeasurLink:	SPC software with certified AQDEF interface. Allows you to collect data from different vendors and devices. Its database offers you to collect data worldwide, analyse your process and create individual reports.
Gearpak:	Turn your CMM into a gear measurement device! Extend your capabilities, measure gears, worm gears, helical gears. Just input the gear parameters - the rest will be done by Gearpak: measurement strategy, path generation, probe changes, and of course the measurement report of your gear.





#### **Specifications**

Item			STRATO-Apex 574		
	X		500 mm		
Measuring range	Υ		700 mm		
	Z		400 mm		
Guide method			Air bearings on all axes (static pressure air bearings)		
	CNC mode		Drive speed: From 8 to 300 mm/s for each axis (maximum combined speed: 519 mm/s)		
	CNC mode		Measuring Speed 1 – 3 mm/s		
Drive speed			Drive Speed 0 – 80 mm/s		
	J/S mode		Measuring Speed 0 – 3 mm/s		
			Fine-positioning Speed 0.05 mm/s		
Drive acceleration			1,330 mm/s <sup>2</sup> for each axis (maximum combined acceleration: 2,310 mm/s <sup>2</sup> )		
Measuring method			Linear encoder		
Resolution			0.00005 mm		
	Material		Granite		
Work table	Size (table surface)		676 × 1420 mm		
	Tapped inserts		M8 × 1.25 mm		
Workpiece	Maximum height		560 mm		
workpiece	Maximum mass		180 kg		
Machine mass (included and controller, but n	des the vibration-dampi ot workpiece)	ng platform	1530 kg		
Power supply specific the probe option into	cations (including erface)		Power supply voltage: AC100-120/200-240 V $\pm$ 10%; power supply capacity: 700 W (of which 170 W is used for the probe option interface)		
Air cupply	Pressure		0.4 MPa		
Air supply	Consumption		60 L/min under normal conditions (air source: at least 120 L/min)		
6	Temperature range		18 − 22 °C		
Guaranteed accuracy	Tomporature change	Per hour	1.0 K		
temperature environment	Temperature change	Per 24 hours	2.0 K		
CHAROTHICH	Temperature gradient	vertical/horizontal	1.0 K/m		

<sup>\*</sup> While the appearance of the natural stone measuring table varies according to the source, the high stability for which this material is known can always be relied upon.

ISO 10360-4: 2000

unit: µm

Length measurement error				
	Standard	Probe used	Max. permissible length measu	
	150 40350 3 3000	CD2EL4	E0,MPE=0.7+2.5L/100	

urement error ISO 10360-2: 2009 | SP25M E150,MPE=0.7+2.5L/1000 Repeatabilty

	кереатарпту		unit. pin
Standard Probe used		Probe used	Repeatability range of E <sub>0</sub>
	ISO 10360-2: 2009	SP25M	Ro, MPL=0.7

Single stylus form	error	unit: µm
Standard	Probe used	Max. permissible single stylus form error
ISO 10360-5: 2010	SP25M	P <sub>FTU, MPE</sub> =0.7
Scanning probing	error	unit: µm
Standard Probe used		Maximum permissible scanning probing error

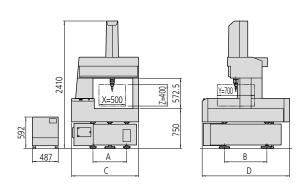
MPE<sub>THP</sub>=1.3 (MPT<sub> $\tau$ HP</sub>=40)

SP25M

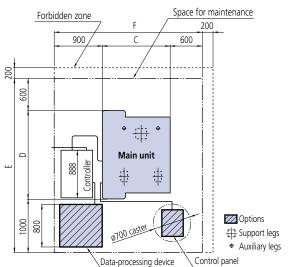


# Specifications

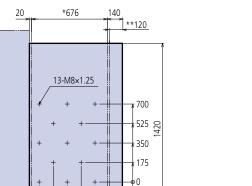
#### **Dimensions** Installation floor space unit: mm unit: mm



Item	STRATO-Apex 574
А	635
В	800
C	1270
D	1650
E	3250
F	2765



#### Tapped insert positions in the table surface



175.5

STRATO-Apex 574

125 × 250 × 375 × 500 ÷

- Workpiece loading area
- Y-axis guiding surface

unit: mm



### STRATO-Apex 700/900 Series





_				
Sp	ecif	ıcat	ıon	S

	Item		STRATO-Apex 776	STRATO-Apex 7106	STRATO-Apex 9106	STRATO-Apex 9166
	X		705	705 mm 905 mm		mm
Measuring range	Υ	Υ		1005	mm	1605 mm
	Z			605	mm	
Guide method					tatic pressure air bearings)	
	CNC mode		Drive speed: Fror		axis (maximum combined s	peed: 519 mm/s)
	CIVE IIIOUE			Measuring spe	ed 1 – 3 mm/s	
Drive speed				Drive speed	0 – 80 mm/s	
	J/S mode			Measuring spe	ed 0 – 3 mm/s	
			Fine-positioning speed 0.05 mm/s			
Drive acceleration			1.500 mm/s	s <sup>2</sup> for each axis (maximum	combined acceleration: 2.	598 mm/s <sup>2</sup> )
Measuring method				Linear e	encoder	
Resolution	Resolution		0.00002 mm			
	Material		Granite			
Work table	Size (table surface)		880 × 1420 mm	880 × 1720 mm	1080 × 1720 mm	1080 × 2320 mm
	Tapped inserts		M8 × 1.25 mm			
Workpiece	Maximum height		770 mm			
	Maximum mass		500 kg	800 kg	800 kg	1200 kg
Machine mass (included and controller, but n	des the vibration-dampi ot workpiece)	ng platform	1895 kg	2180 kg	2410 kg	3085 kg
Power supply specifications (including the probe option interface)		Power supply voltage: AC100-120/200-240 V ± 10%; power supply capacity: 700 VA (of which 170 VA is used for the optional probe interface)				
	Pressure		0.4 MPa			
Air supply	Consumption		60 L/min under normal conditions (air source: at least 120 L/min)			
	Temperature range		19 − 21 °C			
Guaranteed accuracy	Tomporature change	Per hour		1.0	ΣK	
temperature environment	Temperature change	Per 24 hours		2.0 K		
CHVIIOIIIICH	Temperature gradient	vertical/horizontal	1.0 K/m			

#### Indicating error

unit: µm

marcating error				
	Probe used	MPE <sub>E</sub>		
ISO 10360-2: 2009	SP25M/MPP-310Q/SP80	0.9+0,25/100		

#### **Probing error**

unit: µm

		Probe used	MPE <sub>P</sub>
	ISO 10360-5: 2009	SP25M	
		MPP-310Q	0.9
		SP80	

#### Scanning probing error

unit: µm

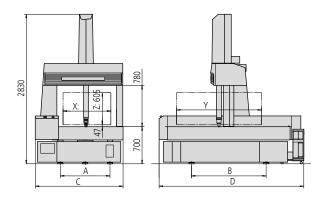
	Probe used	MPE <sub>THP</sub>
ISO 10360-4: 2009	SP25M/SP80	1.8 (MPT <sub>rHP</sub> = 45 s)
130 10300-4. 2009	MPP-310Q	$2.0 \text{ (MPT}_{\tau HP} = 70 \text{ s)}$



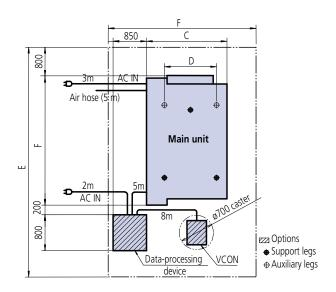
unit: mm

# Specificatio

#### unit: mm Installation floor space unit: mm

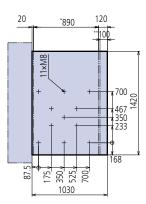


Item	STRATO-Apex 776	STRATO-Apex 7106	STRATO-Apex 9106	STRATO-Apex 9166
Α	74	40	940	
В	700	1000		1410
С	1460		1660	
D	1860	21	60	2760
Е	4060	4360		4960
F	3210		34	10

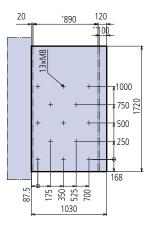


#### Tapped insert positions in the table surface

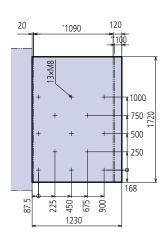
STRATO-Apex 776



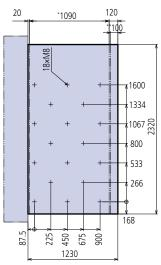
STRATO-Apex 7106



STRATO-Apex 9106



STRATO-Apex 9166







	Item		STRATO-Apex 162012	STRATO-Apex 162016	STRATO-Apex 163012	STRATO-Apex 163016
M	Х		1600		) mm	
Measuring	Υ		2000 mm		3000 mm	
range	Z		1200 mm	1600 mm	1200 mm	1600 mm
Guide method			Air bearings on all axes (s	tatic pressure air bearings)		
	CNC mode		Drive speed: From 8 to 350 mm/s for each axis (maximum combined speed: 606 mm/s)			
Drive speed				Measuring Spe	eed 1 – 3 mm/s	
Drive speed				Drive Speed	0 – 80 mm/s	
	J/S mode		Measuring Speed 0 – 3 mm/s			
			Fine-positioning Speed 0.05 mm/s			
Drive accelera	ation		780 mm	n/s² for each axis (maximum o	combined acceleration: 1,350	) mm/s²)
Measuring m	ethod			Linear e	encoder	
Resolution			0.00005 mm			
	Material		Granite			
Work table	Size (table surface)		1850 × 3280 mm 1850 × 4280 mm			
	Tapped inserts		M8 x 1.25			
Workpiece	Maximum height		1350 mm	1750 mm	1350 mm	1750 mm
workpiece	Maximum mass		3500 kg		4000 kg	
Machine mass (includes the vibration-damping platform and controller, but not workpiece)		11150 kg	11200 kg	15300 kg	15350 kg	
Power supply specifications (including the probe option interface)		Power supply voltage: AC100-120/200-240 V ± 10%; power supply capacity: 1500 W (of which 170 W is used for the probe option interface)				
Pressure		0.4 MPa				
Air supply	Consumption		100 L/min under normal conditions (air source: at least 250 L/min)			
Guaranteed	Temperature range		18−22 °C			
accuracy	Par hour		1.0 K			
temperature	Temperature change	Per 24 hours	2.0 K			
environment Temperature gradient vertical/horizontal			1.0 K/m			

<sup>\*</sup> While the appearance of the natural stone measuring table varies according to the source, the high stability for which this material is known can always be relied upon.

#### STRATO-Apex162012/163012

Length measurement error unit: µm			
Standard	Probe used	Max. permissible length measurement error	
ISO 10360-2: 2009	SP25M/SP80/ MPP-310Q	E <sub>0, MPE</sub> =2.5+4.0L/1000	
130 10300-2. 2009		E <sub>150 MPE</sub> =2.5+4.0L/1000	
Repeatabilty		unit: um	

кереатариту			unit: µm
	Standard	Probe used	Repeatability range of E₀
	ISO 10360-2: 2009	SP25M/SP80/MPP-310Q	R <sub>0, MPL</sub> =2.5

Single stylus form error unit: µ			
Standard	Probe used	Max. permissible single stylus form error	
ISO 10360-5: 2010	SP25M/SP80/ MPP-310Q	P <sub>FTU, MPE</sub> =2.3	
Scanning probing	error	unit: µm	
Standard	Probe used	Maximum permissible scanning probing error (Maximum permissible scanning test time) [sec])	
ISO 10360-4: 2000	SP25M/SP80/ MPP-310Q	MPE <sub>THP</sub> =2.5 (MPT <sub>τHP</sub> =60)	

unit: um

# Specifications

#### STRATO-Apex162016/163016

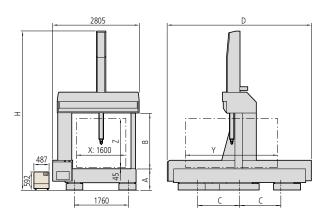
	Length measurement error			
	Standard	Probe used	Max. permissible length measurement error	
	ISO 10360-2: 2009	SP25M/SP80/ MPP-310Q	E <sub>0, MPE</sub> =3.0+4.0L/1000	
13(	130 10300-2. 2009		E <sub>150 MPE</sub> =3.0+4.0L/1000	

	Repeatabilty unit: µr				
Standard		Probe used	Repeatability range of E₀		
	ISO 10360-2: 2009	SP25M/SP80/MPP-310Q	R <sub>0, MPL</sub> =2.5		

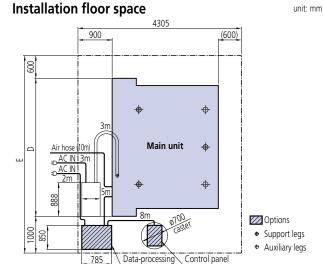
#### Probe used Max. permissible single stylus form error Standard SP25M/SP80/ MPP-310Q ISO 10360-5: 2010 PFTU, MPE=2.8 Scanning probing error unit: µm Maximum permissible scanning probing error (Maximum permissible scanning test time) [sec]) Standard Probe used SP25M/SP80 MPP-310Q ISO 10360-4: 2000 MPE<sub>THP</sub>=3.0 (MPT<sub>τHP</sub>=60)

Single stylus form error

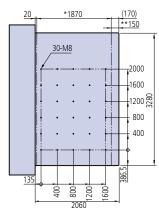
**Dimensions** unit: mm



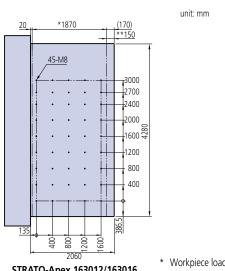
Item	STRATO-Apex 162012	STRATO-Apex 162016	STRATO-Apex 163012	STRATO-Apex 163016	
Α	65	50	700		
В	1415	1415 1815		1815	
С	10	00	1350		
D	36	85	4685		
Е	528	35	6285		
Н	4340	5140	4390	5190	



#### Tapped insert positions in the table surface



STRATO-Apex 162012/162016



STRATO-Apex 163012/163016

- \* Workpiece loading area
- \*\* Y-axis guiding surface



Whatever your challenges are, Mitutoyo supports you from start to finish.

Mitutoyo is not only a manufacturer of top quality measuring products but one that also offers qualified support for the lifetime of the equipment, backed up by comprehensive services that ensure your staff can make the very best use of the investment.

Apart from the basics of calibration and repair, Mitutoyo offers product and metrology training, as well as IT support for the sophisticated software used in modern measuring technology. We can also design, build, test and deliver bespoke measuring solutions and even, if deemed cost-effective, take your critical measurement challenges in-house on a sub-contract basis.



### Find additional product literature and our product catalogue

www.mitutoyo.eu

**Note:** All information about our products in this printed material, particularly the illustrations, drawings, measurement and performance specifications, as well as other technical specifications, are to be interpreted as approximate average values. In this respect, changes in construction, technical specification, measures and weights remain reserved. Our specified standards, similar technical regulations as well as the technical specifications, descriptions and illustrations of products are accurate on the date of printing. Furthermore, our general terms of business in the currently applicable revision are binding. Only the offers we make are definitive.



#### Mitutoyo Europe GmbH

Borsigstraße 8-10 41469 Neuss

Tel. +49 (0) 2137-102-0 Fax +49 (0) 2137-102-351

info@mitutoyo.eu www.mitutoyo.eu